

Catalog Number UPC Number Description 01162 60198601162 Vinyl Insulated Fork Spade Terminal 12-10

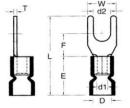
Features

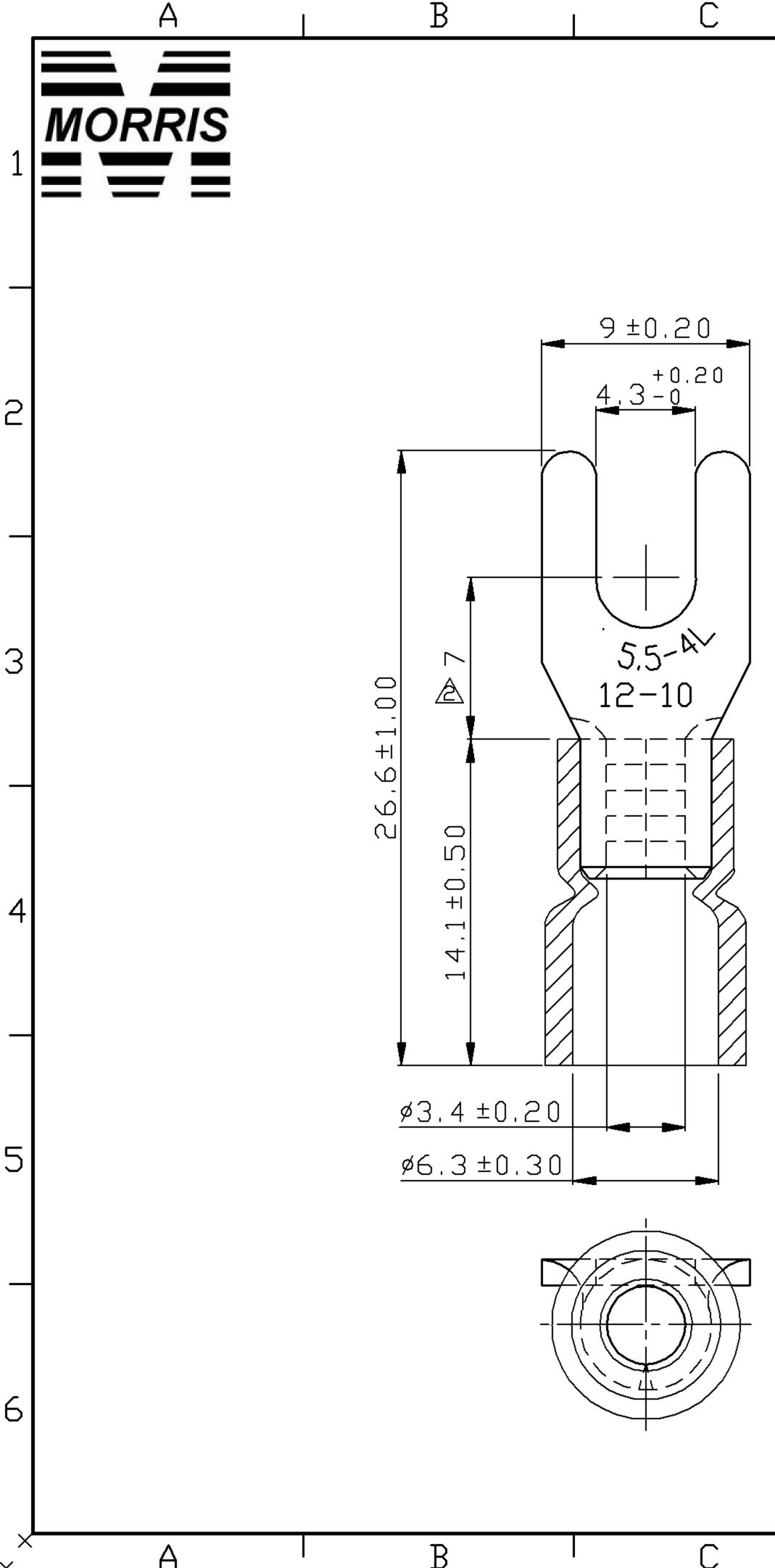
- Color Coded insulation for easy identification
- Manufactured from high strength copper alloy
- Electro-tin plated for corrosion resistance
- Easy entry expanded insulation eliminates strand "Hang Up", increases the crimping rates and the reliability of the termination
- ${\scriptstyle \bullet}$ Wire range stamped on the surface for easy interpretation
- Butted seams prevent splitting under maximum pressure
- Serrated barrel & flared position of sleeves provide excellent contact & mechanical stress relief at insulation & barrel junction
- Packed in Zip Lock plastic bags with punched hole for pegboard banging

hanging				
General				
Insulation Type	Vinyl			
Material	Copper Tubular/Copper Plate			
Finish	Electro-Tin Plated			
Color	Yellow			
Wire Range	12-10			
Stud Size	#8			
Dimension Information				
Stock Thickness	0.039			
L Inches (mm)	1.047			
D Inches (mm)	0.248			
D1 Inches (mm)	0.134			
D2 Inches (mm)	0.169			
E Inches (mm)	0.555			
F Inches (mm)	0.276			
W Inches (mm)	0.354			
T Inches (mm)	0.039			
Specifications				
Temperature Rating	167 ⁰ F (75°C)			
Voltage Rating	600 V @105°C			
Flammability Rating	UL94V-O			
Amp Rating	50 Amps			
Packaging				
Bag Qty	25			
Master Bag Qty	100			
Certifications				
UL	Yes			
cUL	Yes			
RoHS	Yes			

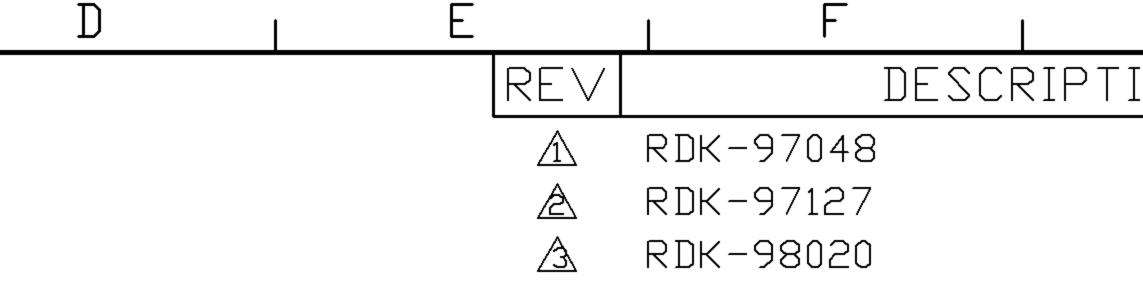
Morris Products 53 Carey Road, Queensbury, NY 12804 www.morrisproducts.com

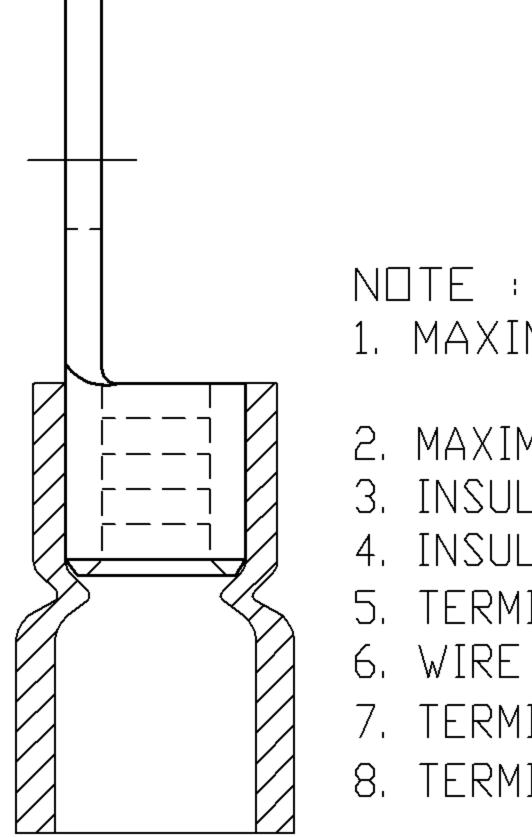






В





Л

1. MAXIMUM ELECTRIC CURREN 2. MAXIMUM ELECTRICAL RATING INSULATION MATERIAL : VINY 4. INSULATION COLOR : YELLOW 5. TERMINAL MATERIAL : COPPER

- 6. WIRE RANGE : 12-10 A.W.G. (7. TERMINAL SURFACE TREATMEN
- 8. TERMINAL THICKNESS : 1.00 m

	NAME	VINYL-INSUL SPADE TERM	ATED (E 1INALS	EASY		
	PART NO.	01162	MATERIAL			
	NUMBER		SCALE	She		
	DATE	2006/06/22	3/1	1-3		
	Morris Products Inc. 53 Carey Rd. Queensbury, NY					
F		F				

G	H	× ×
ION	DATE	
	2008/09/12 2008/09/12 2009/07/24	1
		2
NT : <u>A.W.G.</u>	12 10 35 50	3
$\underline{/1}$	0 VOLTS MAX.	
R 4 - 6 mm²		4
NT : TIN PL nm	ΑΙΕυ	
<u>/ </u>	erance Unless <u>rwise Specified</u> <u>+ O°> ° REF±</u> <u>+ °> ° ±</u>	5
Y ENTRY) UN APPRI	IT mm © EEE	
EET PAGE CHEC 3 10F2 DRA		6
12804		

G

Η